# Panasonic ideas for life

PT-DZ21K Series

ET-D75LE10 DLP™ PROJECTION ZOOM LENS

3-Chip DLP™ Projectors

PT-DZ21K PT-DS20K PT-DW17K

20,000 Im\* of Brightness and Rich Features from an Extraordinarily Compact Body

\* 17,000 Im for the PT-DW17K.





Official Worldwide Olympic Partner





# Splendid Images from a **Compact Body**

# Incredible 20,000 Im\*1 of Brightness

Panasonic's unique quad-lamp system, with its

new high-power UHM lamps, has helped to make the body extremely compact while providing an astounding 20,000 lm\*1 of brightness.



	Brightness	Lamp		
Lamp mode	PT-DZ21K PT-DS20K	PT-DW17K	replacement cycle (hours)*2	
Quad	20,000	17,000	2,000	
Triple	15,000	12,750	2,600	
Dual	10,000	8,500	4,000	
Single	5,000	4,250	8,000	

# Dynamic Iris for a High 10,000:1\*3 **Contrast Ratio**

Panasonic's Dynamic Iris uses a scene-linking aperture mechanism to achieve a remarkable 10,000:1\*3 contrast without lowering its high brightness. This helps to reproduce deeper, richer blacks, and provides images with more detailed textures.





# **Detail Clarity Processor 3 Gives Natural** Clarity to Even the Finest Details

This unique Panasonic circuit optimizes the sharpness of each image, based on the superhigh-, high-, medium-, and low-frequency com-



Conventional sharpness control



Detail Clarity Processor 3

ponents of the extracted image information. The resulting images have more natural, lifelike expression.

# System Daylight View 2 for Enhanced **Color Perception**

This unique Panasonic technology optimizes image quality to improve the color perception of the projected image in bright rooms. With a brightness of 20,000 lm\*1, it provides highly comfortable viewing even in bright lighting, and allows viewers to concentrate easily on the images.

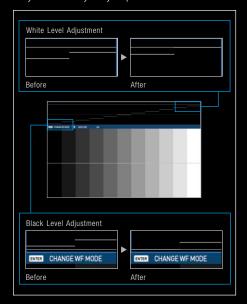




Without System Daylight View 2 With System Daylight View 2

# **Waveform Monitor Function**

When the output level of the source device fluctuates due to the performance of the device or its cable connections, the original black and white levels of the image content cannot be reproduced correctly. With the PT-DZ21K Series projector you can view the waveforms on the screen and adjust the settings either automatically or manually as you prefer.



### **DICOM Simulation Mode\*4**

This imaging mode is similar to DICOM part 14, which is a medical imaging standard. It reproduces X-ray images with remarkable clarity.



# **Active 3D Projection Capability** (PT-DZ21K/DS20K)

The series is compatible with both passive and active 3D projection systems. It combines with either a separate, external 100/120/144 Hz drive with IR emitter and active shutter glasses, or an active filter and passive glasses, for viewing 3D images.

# **Advanced Technologies for Excellent Image Quality**

- 3D color management system Full 10-bit image processing • Progressive cinema scan (3:2 pulldown) • Dynamic sharpness control
- Digital noise reduction
   IP conversion
- Al scene control 2:2 pulldown mode
- sRGB compatibility Fine-adjustable color temperature

# **High Reliability and Low TCO** with Easy Maintenance

# Low TCO and an Environmentally Friendly Design

The PT-DZ21K Series projectors lower the total cost of ownership (TCO) because they have a lamp replacement cycle of up to 2,000 hours\*2. Their environmentally friendly design also includes a low power consumption of 2,300 W.

The Panasonic PT-DZ21K Series of flagship models feature breathtakingly beautiful images and reliable operation.

A host of creative capabilities meet the projection needs of highly critical professionals.

# Four-Lamp System Enables Stable, Extended Operation

The four-lamp system allows the projector to keep working even if a lamp should fail. The Lamp Relay mode also operates the lamps alternately to enable 24/7 projection. Quad, Triple, Dual and Single Lamp modes can be used.

# **Easy Lamp Replacement**

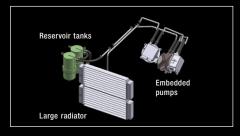
For easier maintenance, you can replace the lamp from the rear. This makes it easy to replace a lamp while the projector is still in the mounting bracket or dual stacked.





# Liquid Cooling System Attains a High Level of Reliability

This new liquid cooling system directly cools the DLP<sup>TM</sup> chip to improve performance and enable operation up to 45 °C (113 °F).\* It allows quiet (49 dB) and versatile use while stabilizing performance. It also helps to make the body compact. And the system is hermetically sealed, so you don't need to replenish the liquid.



# Eco Filter that Needs No Maintenance for up to 12.000 Hours\*<sup>6</sup>

The Eco Filter has an electrostatic Micro Cut Filter that collects minute dust particles with an ion effect. It combines with the dust-resistant cabinet to enable long-term use even under harsh conditions. Its maintenance cycle of up to

12,000 hours reduces hassle, and the environmental design lets you wash the filter with water and reuse it.\*7



# System and Installation Flexibility with Diverse Functions

### **Flexible Installation**

The wide adjustment range of the powered horizontal/vertical lens shift function can be easily adjusted with the remote control. The unit can also be rotated 360°



vertically\*8, to accommodate various installation conditions. The lens-centered design contributes to easy installation.


### **Multi-Unit Brightness Control**

This function automatically corrects the brightness fluctuations that occur over time in the individual projectors of a multi-screen system. Up to eight projectors can be controlled by connecting to each other via a hub, and this can be increased to a maximum of 2,048 projectors by using "Multi Projector Monitoring & Control Software Ver. 2.7."

# Multi-Screen Support System Seamlessly Connects Multiple Screens

- Edge Blending: The edges of adjacent screens can be blended and their luminance controlled.
- Color Matching: This function corrects for slight variations in the color reproduction range of individual projectors. The PC software assures easy, accurate control.
- Multi-Screen Processor: The PT-DZ21K Series can project large, multi-screen images without any additional equipment. Up to 100 units (10 × 10) can be edge-blended at a time.





<sup>\*5</sup> The operating temperature range is 0 °C to 40 °C (32 °F to 104 °F) when the fan control is set to high altitude mode (for altitudes from 1,400 m to 2,700 m (4,593 ft to 8,858 ft) above sea level). When the projector is used with the ET-SFR510 Smoke Cut Filter, the operating temperature range is 0 °C to 35 °C (32 °F to 95 °F), and the projector cannot be used in places at high altitude. \*6 The usage environment affects the filter maintenance cycle. \*7 When washing with water, please follow the procedures listed in the operating instructions. Also, we recommend replacing the filter with a new one after it has been washed and reused twice. If the filter is not sufficiently clean after washing, replace it with a new one. \*8 A special fixture must be attached to the lamp case when the projector is placed at an angle within ±30° (upward/downward) of the vertical.



# Geometric Adjustment for Specially Shaped Screens (PT-DZ21K/DS20K)

This function adjusts the image for projection onto spherical, cylindrical and other specially shaped screens. You can make the adjustment easily using only the remote control, with no external equipment needed.



# Optional Upgrade Kit (ET-UK20) Featuring Geometry Manager Pro (PT-DZ21K/DS20K)

The new Geometry Manager Pro software included in the optional upgrade kit supports Color Matching, Edge Blending, uniformity correction, and other useful functions for multiprojector setups (max. 32 units). It also allows creative masking using four lines or bitmap data. And its flexible and complex geometric adjustment capability suits a wide variety of screen shapes.



Line masking



Bitmap masking:
Detailed masking is also possible with an image of up to 1,920 by 1,200 pixels for the PT-DZ21K and 1,400 by 1,050 pixels for the PT-DS20K.



Use it to overlap the projection image...



And the image is projected only in the designated areas.

# **Multiple Terminals**

The PT-DZ21K Series has an array of terminals, including DVI-D, HDMI and two RGB inputs. The PT-DZ21K and PT-DS20K feature a 3D-ready HD/SD-SDI input and 3D sync terminals to connect an emitter for 3D projection.

### Portrait Mode Capability (Option)\*9

Portrait projection is possible by mounting the optional ET-LAD510P or ET-LAD510PF lamp units, updating the projector's firmware to MAIN Ver. 2.00 or later, and installing the projector with its terminal side surface facing downward.



# Multi Projector Monitoring & Control Software Ver. 2.7

Panasonic's original Multi Projector Monitoring & Control Software Ver. 2.7 freeware lets you control and monitor multiple projectors at the same time over a wired LAN. If a problem occurs, an alarm message is sent to the monitoring/controlling PC.

# Other Valuable Features

- Mechanical lens shutter with fade in/out effect
- P-in-P function\*<sup>10</sup>
   30 m (98.4 ft) long-range wireless remote control with LED backlight
   ID assignment for up to 64 units
   Control device setup function
   Built-in test pattern
   Selectable 10-language on-screen menu (English, German, French, Spanish, Italian, Portuguese, Russian, Japanese, Chinese, Korean)
   RoHS Directive compliant
- Anti-theft features with chain opening

### Ecology-Conscious Design

- No halogenated flame retardants are used in the cabinet.
- Lead-free solder is used to mount components to the printed circuit boards.
- Stand-by power consumption of only 0.3 W\*11.
- Auto Power Save activates standby mode when no signal is input.



All PT-DZ21K Series projectors are carefully manufactured at the Panasonic factory in Japan, under strict quality control. This is another, very important advantage of a Panasonic projector.

\*9 Please contact the sales representative with regard to the frame for portrait orientation. Installation is possible only with the terminal side facing downward. Horizontal rotation and vertical rotation are both limited to 15 degrees. Also, the lamp replacement cycle becomes 500 hours, and this cycle is affected by the usage environment. \*10 This function cannot be used with some input signals and selected inputs. \*11 With the STANDBY MODE set to ECO. When the STANDBY MODE is set to ECO, network functions such as power on over the LAN will not operate. Also, only certain commands can be received for external control using the serial terminal.





The PT-DZ21K Series lit up the house in the center of the Olympic Stadium.





# PT-DZ21K Series Projectors Lit Up the Opening Ceremony of the London 2012 Olympic Games

The opening ceremony, which was titled "Isles of Wonder," used 26 PT-DZ21K Series projectors to wrap this colorful house with bright, incredibly vivid images.





# **Terminals**



- Remote 1 input/output
  Remote 2 input
  Serial input/output
  SDI 1 input (PT-DZ21K/DS20K only)
  SDI 2 input (PT-DZ21K/DS20K only)
  HDMI input
  PSR 1 input

unit: meters (feet)

- RGB 1 input DVI-D input RGB 2 input

- 10 Video input
  11 3D sync 1 input/output
  (PT-DZ21K/DS20K only)
  12 3D sync 2 output
  (PT-DZ21K/DS20K only)
  13 LAN connector

# **Projection Distance**

PT-DZ21K (16:10 aspect ratio)

Diagonal	Throw distance												
image size	ET-D7	5LE6	ET-D7	5LE10	ET-D7	5LE20	ET-D7	'5LE30	ET-D7	75LE40	ET-D	75LE8	ET-D75LE50
	0.9-		1.3-1			2.4:1		4.7:1		-7.4:1		13.8:1	0.7:1
	min.	max.	min.	max.	min.	max.	min.	max.	min.	max.	min.	max.	
1.78 [70"]	1.35	1.62	1.90	2.46	2.46	3.58	3.56	6.94	6.87	11.05	10.78	20.56	1.01
	(4.5)	(5.3)	(6.3)	(8.1)	(8.1)	(11.8)	(11.7)	(22.8)	(22.6)	(36.2)	(35.4)	(67.5)	(3.3)
2.54 [100"]	1.96	2.34	2.76	3.56	3.55	5.17	5.13	9.99	9.88	15.85	15.57	29.53	1.47
	(6.5)	(7.7)	(9.1)	(11.7)	(11.7)	(17.0)	(16.9)	(32.8)	(32.4)	(52.0)	(51.1)	(96.9)	(4.8)
3.81 [150"]	2.96	3.55	4.18	5.40	5.37	7.81	7.75	15.08	14.90	23.85	23.54	44.47	2.24
	(9.8)	(11.7)	(13.8)	(17.8)	(17.7)	(25.7)	(25.5)	(49.5)	(48.9)	(78.3)	(77.3)	(146.0)	(7.4)
5.08 [200"]	3.97	4.75	5.60	7.24	7.19	10.45	10.38	20.17	19.93	31.86	31.52	59.41	3.01
	(13.1)	(15.6)	(18.4)	(23.8)	(23.6)	(34.3)	(34.1)	(66.2)	(65.4)	(104.5)	(103.5)	(195.0)	(9.9)
7.62 [300"]	5.99	7.17	8.44	10.91	10.82	15.73	15.62	30.34	29.97	47.87	47.47	89.30	4.56
	(19.7)	(23.6)	(27.7)	(35.8)	(35.6)	(51.7)	(51.3)	(99.6)	(98.3)	(157.0)	(155.8)	(293.0)	(15.0)
10.16 [400"]	8.00	9.58	11.28	14.58	14.46	21.01	20.86	40.51	40.01	63.87	63.42	119.19	_
	(26.3)	(31.5)	(37.1)	(47.9)	(47.5)	(69.0)	(68.5)	(132.9)	(131.3)	(209.6)	(208.1)	(391.1)	(-)
12.70 [500"]	10.01	11.99	14.12	18.25	18.09	26.29	26.11	50.68	50.05	79.88	79.37	149.08	_
[]	(32.9)	(39.4)	(46.4)	(59.9)	(59.4)	(86.3)	(85.7)	(166.3)	(164.2)	(262.1)	(260.5)	(489.1)	(-)
15.24 [600"]	12.03	14.40	16.96	21.93	21.73	31.58	31.35	60.85	60.09	95.89	95.32	178.96	-
	(39.5)	(47.3)	(55.7)	(72.0)	(71.3)	(103.6)	(102.9)	(199.7)	(197.2)	(314.6)	(312.8)	(587.2)	(-)

# PT-DS20K (4:3 aspect ratio)

Diagonal	Throw distance												
image size	ET-D7	5LE6	ET-D7	5LE10	ET-D7	'5LE20	ET-D7	5LE30	ET-D7	75LE40	ET-D	75LE8	ET-D75LE50
	1.0-1		1.4-1			2.6:1		5.1:1		8.0:1		15.0:1	0.8:1
	min.	max.	min.	max.	min.	max.	min.	max.	min.	max.	min.	max.	
1.78 [70"]	1.39 (4.6)	1.66 (5.5)	1.95 (6.4)	2.52 (8.3)	2.52 (8.3)	3.66 (12.1)	3.64 (12.0)	7.10 (23.3)	7.02	11.29 (37.0)	11.09 (36.4)	21.14 (69.4)	1.03
				_ `						( ' ' ' '	1 ,		<u> </u>
2.54 [100"]	2.01	2.41	2.82	3.64	3.63	5.28	5.24	10.21	10.10	16.19	16.01	30.36	1.50
	(6.7)	(7.9)	(9.3)	(12.0)	(12.0)	(17.4)	(17.3)	(33.6)	(33.1)	(53.1)	(52.6)	(99.6)	(4.9)
3.81 [150"]	3.05	3.65	4.27	5.52	5.49	7.98	7.92	15.41	15.23	24.37	24.21	45.72	2.29
	(10.0)	(12.0)	(14.0)	(18.2)	(18.0)	(26.2)	(26.0)	(50.6)	(50.0)	(80.0)	(79.5)	(150.0)	(7.5)
5.08 [200"]	4.08	4.89	5.72	7.39	7.34	10.67	10.60	20.60	20.36	32.54	32.40	61.08	3.08
	(13.4)	(16.1)	(18.8)	(24.3)	(24.1)	(35.1)	(34.8)	(67.6)	(66.8)	(106.8)	(106.4)	(200.4)	(10.1)
7.62 [300"]	6.15	7.37	8.62	11.14	11.06	16.07	15.96	30.99	30.61	48.89	48.80	91.79	4.65
. []	(20.2)	(24.2)	(28.3)	(36.6)	(36.3)	(52.8)	(52.4)	(101.7)	(100.4)	(160.4)	(160.2)	(301.2)	(15.3)
10.16 [400"]	8.22	9.85	11.52	14.90	14.77	21.46	21.31	41.38	40.87	65.25	65.19	122.51	_
	(27.0)	(32.4)	(37.9)	(48.9)	(48.5)	(70.5)	(70.0)	(135.8)	(134.1)	(214.1)	(213.9)	(402.0)	(-)
12.70 [500"]	10.29	12.33	14.42	18.65	18.48	26.86	26.67	51.77	51.12	81.60	81.59	153.23	_
	(33.8)	(40.5)	(47.4)	(61.2)	(60.7)	(88.2)	(87.5)	(169.9)	(167.7)	(267.7)	(267.7)	(502.8)	(-)
15.24 [600"]	12.36	14.81	17.33	22.40	22.20	32.25	32.03	62.15	61.38	97.95	97.98	183.95	_
	(40.6)	(48.6)	(56.9)	(73.5)	(72.9)	(105.9)	(105.1)	(204.0)	(201.4)	(321.4)	(321.5)	(603.6)	(-)

# PT-DW17K (16:9 aspect ratio)

Diagonal	Throw distance												
image size	ET-D7	5LE6	ET-D7	5LE10	ET-D7	5LE20	ET-D7	'5LE30	ET-D	75LE40	ET-0	75LE8	ET-D75LE50
	1.0-1		1.4-1			2.7:1		5.2:1		8.2:1		15.4:1	0.8:1
	min.	max.	min.	max.	min.	max.	min.	max.	min.	max.	min.	max.	
1.78 [70"]	1.56	1.87	2.18	2.82	2.82	4.10	4.07	7.94	7.86	12.62	12.43	23.65	1.16
	(5.2)	(6.2)	(7.2)	(9.3)	(9.3)	(13.5)	(13.4)	(26.1)	(25.8)	(41.4)	(40.8)	(77.6)	(3.8)
2.54 [100"]	2.25	2.70	3.16	4.08	4.06	5.91	5.87	11.42	11.30	18.10	17.92	33.94	1.69
	(7.4)	(8.9)	(10.4)	(13.4)	(13.4)	(19.4)	(19.3)	(37.5)	(37.1)	(59.4)	(58.9)	(111.4)	(5.5)
3.81 [150"]	3.41	4.08	4.78	6.18	6.14	8.92	8.86	17.23	17.02	27.23	27.08	51.10	2.57
	(11.2)	(13.4)	(15.7)	(20.3)	(20.2)	(29.3)	(29.1)	(56.6)	(55.9)	(89.3)	(88.9)	(167.7)	(8.4)
5.08 [200"]	4.56	5.47	6.40	8.27	8.21	11.93	11.85	23.03	22.75	36.36	36.23	68.25	3.45
	(15.0)	(18.0)	(21.0)	(27.2)	(27.0)	(39.2)	(38.9)	(75.6)	(74.6)	(119.3)	(118.9)	(224.0)	(11.3)
7.62 [300″]	6.87	8.24	9.64	12.46	12.36	17.96	17.83	34.63	34.20	54.62	54.54	102.55	5.21
. (,	(22.6)	(27.1)	(31.7)	(40.9)	(40.6)	(59.0)	(58.6)	(113.7)	(112.2)	(179.2)	(179.0)	(336.5)	(17.1)
10.16 [400"]	9.18	11.01	12.88	16.65	16.50	23.98	23.81	46.23	45.66	72.88	72.85	136.85	_
	(30.2)	(36.2)	(42.3)	(54.7)	(54.2)	(78.7)	(78.2)	(151.7)	(149.8)	(239.1)	(239.1)	(449.0)	(-)
12.70 [500"]	11.49	13.78	16.12	20.84	20.65	30.01	29.80	57.83	57.11	91.14	91.16	171.16	_
	(37.8)	(45.2)	(52.9)	(68.4)	(67.8)	(98.5)	(97.8)	(189.8)	(187.4)	(299.0)	(299.1)	(561.6)	(-)
15.24 [600"]	13.80	16.55	19.36	25.02	24.80	36.03	35.78	69.43	68.56	109.40	109.47	205.46	_
	(45.3)	(54.3)	(63.6)	(82.1)	(81.4)	(118.3)	(117.4)	(227.8)	(225.0)	(358.9)	(359.2)	(674.1)	(-)

# **Optional Accessories**

ET-D75LE6 Zoom lens



ET-PKD510H High-ceiling mount bracket







ET-D75LE20 Zoom lens



ET-PKD510S Low-ceiling mount bracket



ET-D75LE30 Zoom lens



ET-PFD510



ET-D75LE40 Zoom lens



ET-LAD510 Replacement lamp unit (one bulb)





ET-LAD510F Replacement lamp unit (a set of four bulbs)





ET-D75LE50 Fixed-focus lens



ET-LAD510PF Replacement lamp unit for portrait mode (a set of four bulbs)

ET-UK20 Upgrade Kit (Geometry Manager Pro included)





ET-SFR510 Smoke cut filter



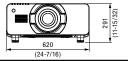
### Specifications

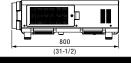
Model		PT-DZ21K	PT-DS20K	PT-DW17K							
Power supply		200-240 V AC, 50/60 Hz (Max current requirements									
Power consumption		2,300 W (0.3 W with Standby mode set to Eco.* 9 W with Standby mode set to normal.)									
Dissipation BTU		Max. 7,848 BTU/hour (without light output: 7,585 BT	U/hour)								
DLP™ chip	Panel size Display method Pixels	24.4 mm (0.96 in) diagonal (16:10 aspect ratio) DLP™ chip × 3, DLP™ projection system 2,304,000 (1,920 × 1,200) × 3, total of 6,912,000 pixels	24.1 mm (0.95 in) diagonal (4:3 aspect ratio) DLP™ chip × 3, DLP™ projection system 1,470,000 (1,400 × 1,050) × 3, total of 4,410,000 pixels	21.6 mm (0.85 in) diagonal (16:9 aspect ratio) DLP™ chip × 3, DLP™ projection system 1,049,088 (1,366 × 768) × 3, total of 3,147,264 pixels							
Lens		Optional powered zoom and fixed-focus lenses									
Lamp		465 W UHM lamp × 4, replacement cycle of up to 2,000 hours*2									
Screen size (diagonal)		1.78 –15.24 m (70–600 in), 1.78 –7.62 m (70–300 in) with the ET-D75LE50, 16:10 aspect ratio	1.78 –15.24 m (70–600 in), 1.78 –7.62 m (70–300 in) with the ET-D75LE50, 4:3 aspect ratio	1.78-15.24 m (70-600 in), 1.78-7.62 m (70-300 in) with the ET-D75LE50, 16:9 aspect ratio							
Brightness*3		20,000 lm (four-lamp)		17,000 lm (four-lamp)							
Center-to-corner unifo	ormity* <sup>3</sup>	90 %									
Contrast*3		10,000:1 (full on/off, with dynamic iris set to "3")									
Resolution		1,920 × 1,200 pixels	1,400 $\times$ 1,050 pixels (Input signals that exceed this resolution will be converted to 1,400 $\times$ 1,050 pixels.)	1,366 × 768 pixels (Input signals that exceed this resolution will be converted to 1,366 × 768 pixels.)							
Scanning frequency	SDI SD-SDI HD-SDI Dual-link HD-SDI 3G-SDI	SMPTE ST 259 compliant, [YCaCa 4:2:2 10-bit] 480i, SMPTE ST 292 compliant, [YCaCa 4:2:2 10-bit] 720/ 1080/60i, 1080/25p, 1080/24p, 1080/24sf, 1080/SMPTE ST 372 compliant, [RGB 4:4:4 12-bit] 1-bit] 1080/24sf, 1080/30p, [X 'YZ' 4:4:4 12-bit] 2.048 × SMPTE ST 424 compliant, [YPEP 4:2:2 10-bit] 1080/50i, 1080/50i, 1080/60i, 1080/25p, 1080/24p, 1080/24	576i 50p, 720/60p, 1035/60i, 1080/50i, 30p 1080/50i, 1080/60i, 1080/25p, 1080/24p, <1,080/24p, 2,048 × 1,080/24sF /50p, 1080/60p, [RGB 4:4:4 12-bit/10-bit] isf, 1080/30p	-							
	HDMI/DVI-D RGB YPsPR (YCsCR)	480p, 576p, 720/60p, 720/50p, 1080/60i, 1080/50i VGA (640 × 480) – WUXGA** 4(1,920 × 1,220), compa fh: 15-100 kHz, fv: 24-120 Hz, dot clock: 20-162 N fh: 15.75 kHz, fv: 60 Hz [480i (525i)] fh: 31.50 kHz, fv: 60 Hz [480i (525i)] fh: 31.50 kHz, fv: 60 Hz [576i (625i)] fh: 31.25 kHz, fv: 50 Hz [576i (625i)] fh: 31.25 kHz, fv: 60 Hz [720 (750)/60p] fh: 15.75 kHz, fv: 60 Hz [NTSC/NTSC4:43/PAL-M/PA	3), 1080/24p, 1080/24sF, 1080/25p, 1080/30p, 1081 4) tible with non-interlaced signals only, dot clock: 25–1 4) fl: 37.50 kHz, fv: 50 Hz [720 (750)/50p] fl: 33.75 kHz, fv: 60 Hz [1035/60] fl: 33.75 kHz, fv: 60 Hz [1036/60] fl: 28.13 kHz, fv: 50 Hz [1080 (1125)/50] fl: 28.13 kHz, fv: 50 Hz [1080/25p] fl: 28.13 kHz, fv: 25 Hz [1080/25p]	-10/60p, 1080/50p 162 MHz fh: 27.00 kHz, fv: 24 Hz [1080/24p] fh: 27.00 kHz, fv: 48 Hz [1080/24sF] fh: 33.75 kHz, fv: 30 Hz [1080/30p] fh: 67.50 kHz, fv: 60 Hz [1080/60p] fh: 56.25 kHz, fv: 50 Hz [1080/50p]							
Optical axis shift*5	Vertical Horizontal	±55 % (±44 % with the ET-D75LE6) from center of screen (powered) ±20 % (±15 % with the ET-D75LE6) from center of screen (powered)	±50 % (±40 % with the ET-D75LE6) from center of screen (powered) ±30 % (±20 % with the ET-D75LE6) from center of screen (powered)	±70 % (±60 % with the ET-D75LE6) from center of screen (powered) ±30 % (±20 % with the ET-D75LE6) from center of screen (powered)							
Keystone correction ra	inge	Vertical: ±40° *6, horizontal: ±15°		Vertical: ±40°*6							
Keystone correction ra with optional U	inge	Vertical: ±45°*6*8, horizontal: ±40°*7*8	_								
	pgrade Kit	Calling Haar front /roor									
Installation	CDI 1 IN	Ceiling/floor, front/rear									
Terminals	SDI 1 IN SDI 2 IN 3D SYNC IN/OUT 3D SYNC OUT	BNC × 1 (3G/HD/SD-SDI) BNC × 1 (HD/SD-SDI) BNC × 1 (3D timing signal) BNC × 1 (3D timing signal)		-							
	DVI-D IN HDMI IN RGB 1 IN RGB 2 IN VIDEO IN SERIAL IOUT REMOTE 1 IN REMOTE 1 OUT REMOTE 2 IN LAN	DVI-D 24-pin × 1 (DVI 1.0 compliant, compatible with HDCP, compatible with single link only) HDMI 19-pin × 1 (Deep Color, compatible with HDCP) BNC × 5 (R6B/YPsPR/YCSCR/VC × 1) D-Sub HD 15-pin (female) × 1 (RGB/YPsPR/YCSCR × 1) BNC × 1 (composite video) D-sub 9-pin (female) × 1 for external control (RS-232C compliant) D-sub 9-pin (male) × 1 for link control M3 × 1 for link control (for wired remote control) M3 × 1 for link control (for wired remote control) D-sub 9-pin (female) × 1 for external control (parallel) RJ-45 × 1 (for network connection, 10Base-T/100Base-TX, compliant with PJLink™)									
Cabinet materials		Molded plastic									
Dimensions (W $\times$ H $\times$ D)		620 × 291*9 × 800 mm (24-7/16 × 11-15/32*9 × 31-1/2 in) (optional lens not included)									
Weight*10		Approximately 43 kg (94.8 lbs) (optional lens not included)									
Shipping dimensions (W $\times$ H $\times$ D)		U/EJ models: $965 \times 418 \times 865$ mm ( $38 \times 16-15/32 \times 34-1/16$ in), E models: $946 \times 402 \times 846$ mm ( $38 \times 15-13/16 \times 33-5/16$ in).									
Shipping weight		U models: 53 kg (116.8 lbs), EJ models: 54 kg (119.0 lbs), E models: 51 kg (112.4 lbs)									
Operation noise*3		49 dB (quad lamp operation)									
Operating environmen	t	Operating temperature: 0-45 °C (32-113 °F)* 11, operating humidity: 10-80 % (no condensation)									
Applicable software		Logo Transfer Software, Multi Projector Monitoring & Control Software, Geometry Manager Pro (included in the ET-UK20)  Logo Transfer Software, Multi Projector Monitoring & Control Software									
Supplied accessories		Power cord with secure lock, wireless/wired remote control unit, batteries (R6/AA type × 2)									

- \*1 When the STANDBY MODE is set to ECO, network functions such as power on over the LAN will not operate. Also, only certain commands can be received for external control using the serial terminal. \*2 The usage environment affects the lamp replacement cycle.
- \*3 Measurement, measuring conditions, and method of notation all comply with ISO 21118 international standards. \*4 WUXGA resolution is supported only when the signals are compliant with VESA CVT-RB (Coordinated Video Timing-Reduced Blanking). \*5 Optical axis shift cannot be operated with the ET-D75LE50. \*6  $\pm 22^\circ$  with the ET-D75LE50,  $\pm 28^\circ$  with the ET-D75LE6, and  $\pm 40^{\circ}$  with the ET-D75LE10 and ET-D75LE20. \*7 Up to  $\pm 15^{\circ}$  with the ET-D75LE50 and ET-D75LE6. \*8 Up to a total of  $\pm 55^{\circ}$  during simultaneous horizontal and vertical correction. ★9 With legs at shortest position. ★10 Average value. May differ depending on the actual unit. \*11 The operating temperature range is 0 °C to 40 °C (32 °F to 104 °F) when the fan control is set to high altitude mode (for altitudes from 1,400 m to  $2,\!700$  m (4,593 ft to 8,858 ft) above sea level). When the projector is used with the ET-SFR510 Smoke Cut Filter, the operating temperature range is 0  $^{\circ}\text{C}$  to 35  $^{\circ}\text{C}$  (32  $^{\circ}\text{F}$  to 95 °F), and the projector cannot be used in places at high altitude. WITH THE ET-LAD510P/ **LAD510PF** Mounted for the portrait mode: The operating temperature range is 0 °C to 40 °C (32 °F to 104 °F). The operating temperature range is 0 °C to 35 °C (32 °F to 95 °F) when the FAN CONTROL is set to HIGH ALTITUDE MODE (for altitudes from 1,400 m to 2,700 m  $(4,593 \ \text{ft to } 8,858 \ \text{ft})$  above sea level). When the projector is used with the ET-SFR510 Smoke Cut Filter, the operating temperature range is 0 °C to 30 °C (32 °F to 86 °F), and the projector cannot be used in places at high altitude.

### Dimensions

unit: mm (inches)





### NOTES ON USE .

- 1. Do not install the projector in locations that are subject to excessive water, humidity, steam, or oily smoke. Doing so may result in fire, malfunction, or electric shock
- The projector uses a high-voltage mercury lamp that contains high internal pressure. This lamp may break, emitting a large sound, or fail to illuminate, due to impact or extended use.
- The projector uses of high-wattage lamp that becomes very hot during operation. Please observe the following precautions
  - Never place objects on top of the projector while it is operation
- Make sure there is an unobstructed space of 500 mm (19-11/16 inches) or more around the projector's exhaust openings.

  Do not stack projector units directly on top of one another for the purpose of multiple
- (stacked) projection. When stacking projector units, be sure to provide the amount of space indicated between them. These space requirements also apply to installation where only one projector unit is operating at one time and the other unit is used as a backup.
- If the projector is placed in a box or enclosure, temperature of the air surrounding the projector must be between 0 °C (32 °F) and 35 °C (95 °F). Also make sure the projector's intake and exhaust openings are not blocked. Take particular care to ensure that hot air from the exhaust openings is not sucked into the intake
- 4. If the projector is to be operated continuously 24 hours a day / 7 days a week, use the multi-lamp optical system's alternating lamp operation (lamp changer) function. The projector can be operated continuously 24 hours a day / 7 days a week in four-lamp operation mode, but it will automatically operate with three lamps for 8 hours of the 24 hours / 7 days.
- The lamp replacement cycle duration becomes shorter if the projector is operated repeatedly for short periods.
- · The length of time that it takes for the lamp to break or fail to illuminate varies greatly depending on individual lamp characteristics and usage conditions.

  The brightness of the lamp will gradually decrease with use.
  Because the ET-D75LE50 is a fixed short-throw lens, the lens shift function cannot be used
- Due to natural characteristics of lamps, screen brightness may vary (flicker). This is not an indication of faulty lamp performance.







# **Panasonic**

For more information about Panasonic projectors, please visit:

Projector Global Web Site – panasonic.net/avc/projector
Facebook – www.facebook.com/panasonicprojector
YouTube – www.youtube.com/user/PanasonicProjector

Weights and dimensions shown are approximate. Specifications and appearance are subject to change without notice. Product availability differs depending on region and country. This product may be subject to export control regulations. DLP, DLP logo and DLP Medallion logo are trademarks or registered trademarks of Texas Instruments. The projection distances and throw ratios given in this leaflet are for use only as guidelines. For more detailed information, please consult the dealer from whom you are purchasing the product. The PJLInk trademark is an application trademark in Japan, the United States, and other countries and regions or registered trademarks. All other trademarks are the property of their respective trademark owners. Projection images simulated. TM USOC 36USC220506 © 2012 Panasonic Corporation. All rights reserved.









Factories of Business Solutions Business Group have received ISO 14001:2004—the Environmental Management System certification

All information included here is valid as of September 2012.