Panasonic ideas for life







A Bright 10,600 Im^{*} in a Compact Body

* The PT-DW90EX has 9,600 lm of brightness.



Higher Brightness, Picture Quality and Reliability— All in a Compact Body



PT-**DZ110X**E 10,600 lm WUXGA (1920 × 1200) HD/SD-SDI input Geometric adjustment PT-**DS100X**E 10,600 lm SXGA+ (1400 × 1050) HD/SD-SDI input Geometric adjustment

PT-**DW90X**E 9,600 lm WXGA (1366 × 768) The Panasonic PT-DZ110X series of 3-chip DLP[™] projectors combine high levels of picture quality, reliability, function and system expandability into a compact body. Packed with original, advanced Panasonic technology, these projectors produce a full 10,600 lumens of brightness, and their dual lamp system and Auto Cleaning Filter (ACF) greatly boost reliability. A new and unique multiunit brightness control function also gives these projectors the flexibility to meet a wide range of applications.




Brightness & Picture Quality

Compact Yet Bright

Panasonic's original dual-lamp system, with its new 355-W lamp, has helped to make the body approximately 49% smaller than Panasonic's original PT-D10000 Series, while providing a full 10,600 lm*¹ of brightness.

New Dynamic Iris for a High 10,000:1*² Contrast Ratio

Panasonic's new Dynamic Iris uses a scene-linking aperture mechanism to achieve a remarkable 10,000:1^{*2} contrast without lowering its high brightness. This helps to reproduce deeper, richer blacks, and provides images with more detailed textures.



Detail Clarity Processor 3 Brings Depth and Clarity to Details

The frequency of the video signal is analysed for each scene, and distribution data is extracted for the ultrahigh, high, medium and low range frequencies. This unique Panasonic image correction circuit optimally enhances each area of the screen. High-precision detection is applied from 2-dimensional horizontal/vertical data to produce more natural, lifelike images with high definition.



Without Detail Clarity Processor 3



PT-DZ110X series with Detail Clarity Processor 3

System Daylight View 2 for Enhanced Colour Perception

This original Panasonic technology epitomises image quality to improve colour perception of the projected image in bright rooms. Gamma curves and sharpness, in addition to conventional colour correction, are adjusted to bring a sense of sharp-




Without System Daylight View 2

PT-DZ110X series with System Daylight View 2

ness to the entire screen and reproduce stunning images with lifelike depth. This results in highly comfortable viewing even in bright lighting, and allows viewers to concentrate easily on the images.

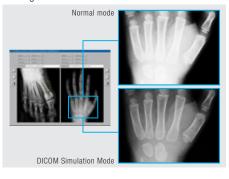
Waveform Monitor Function (PT-DZ110XE)

When the output level of the source device fluctuates due to the performance of the device or its cable connections, the original black and white levels of the image content cannot be reproduced correctly. With the PT-DZ110XE you can view the waveforms on the screen and adjust the settings either automatically or manually as you prefer.



DICOM Simulation Mode*³

This imaging mode is similar to DICOM part 14, which is a medical imaging standard. It reproduces X-ray images with remarkable clarity. It also allows information to be shared by many viewers on a large screen, such as during conferences or training courses.



Full-HD Ready WUXGA Resolution (PT-DZ110XE)

In response to the increasing popularity of widescreen image viewing, including Blu-ray content, the PT-DZ110XE features native WUXGA resolution for full-HD viewing. This brings you lifelike projection of intricate, highly detailed images.

Advanced Technologies for Excellent Image Quality

- 3D colour management system
- Full 10-bit image processing
- Progressive cinema scan (3:2 pulldown)
- Dynamic sharpness control
- Digital noise reduction
- Digital Hoise II
- IP conversion
- Al scene control
- 2:2 pulldown mode
- 3D Y/C separation
- sRGB compatibility

Reliability & Stability

Panasonic's Original Dual Lamp System

This system eliminates the interruption if a lamp should fail (in dual-lamp operation mode). The Lamp Relay mode also operates the lamps alternately to enable 24/7 projection.

	Brightness	Lamp			
Lamp	PT-DZ110XE PT-DS100XE	PT-DW90XE	replacement cycle (hours)*4		
Two lamps (high)	10,600	9,600	3,000		
Two lamps (low)	8,480	7,680	4,000		
One lamp (high)	5,300	4,800	6,000		
One lamp (low)	4,240	3,840	8,000		

Auto Cleaning Filter Reduces Maintenance Hassles

Panasonic's proprietary Auto Cleaning Filter (ACF) automatically exposes a clean filter surface when it senses that the filter is clogged. The ACF also brushes away dust that adheres to the filter, which helps prevent clogging that can impair operation or cause malfunction. This helps maintain the superior dust-collecting performance of the Micro Cut Filter, which is a highly efficient electrostatic

filter. As a result, the filter does not need to be replaced for up to 10,000 hours⁺⁵ or more, greatly reducing the hassle of maintenance.



Optional Smoke Cut Filter ET-SFD310

The projector can be equipped with an optional, extra-strong air filter to prevent the entry of smoke, such as those used for special effects at events and stage performances.



Quiet 37-dB^{*6} Operation

An original cooling system enhances the compact body and enables the projector to operate at a silent 37 dB.

NOTES

*1 The PT-DW90XE has 9,600 lm of brightness. *2 In Dynamic Iris mode 3. *3 This product is not a medical instrument. Do not use it for actual medical diagnosis. *4 The values above are maximum values when they are used in cycles of being turned on for 2 hours and off for 0.25 hour. When the lamps are turned on and off more frequently, the lamp replacement cycle is shortened. It is recommended that the mechanical shutter be used to turn images off for a short period. *5 The usage environment influences the duration of the filter. *6 In dual lamp operation, with lamp low mode. Measurement, measuring conditions, and method of notation all comply with ISO 21118 international standards.

Enhanced Installation Flexibility

Flexible Installation

The wide adjustment range of the powered horizontal/vertical lens shift function assures virtually distortion-free images and adds convenience and versatil-



ity. It lets you easily make adjustments with the remote control. The unit can also be rotated 360° vertically. This means you can install it at any angle you want, to accommodate different installation conditions. The lens-centred design also contributes to easy installation.

Geometric Adjustment^{*7} for Specially Shaped Screens

This function adjusts the image for projection onto spherical, cylindrical and other specially shaped screens. You can make the adjustment easily using just the remote control, with no external equipment needed. Used together with the multi-screen support system, Geometric Adjustment expands your application possibilities, letting you create a wide range of image effects for digital signage, concerts, performances and other special events.



Multi-Screen Support System Seamlessly Connects Multiple Screens

Edge Blending

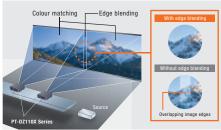
The edges of adjacent screens can be blended and their luminance controlled.

Color Matching

This function corrects for slight variations in the colour reproduction range of individual projectors. The PC software assures easy, accurate control.

Multi-Screen Processor


The PT-DZ110X series can project large, multi-screen images without any additional equipment. Up to 100 units (10 \times 10) can be edge-blended at a time.



Multi-Unit Brightness Control

This function automatically corrects the brightness fluctuations that occur over time in the individual projectors of a multi-screen system. A maximum

Conventional Projector



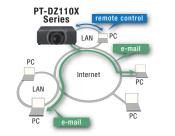
Multi Projector Monitoring & Control Software Ver. 2

Panasonic's original freeware "Multi Projector Monitoring & Control Software Ver. 2" allows the user to control and monitor multiple projectors at the same time over a wired LAN. When a problem occurs, an alarm message is sent to the monitoring/controlling PC.




Web Browser Control


The PT-DZ110X series can be easily operated remotely over a LAN network, because it is all done using the computer's familiar web browser. Furthermore, the projector sends an e-mail message to notify the operator when an error has occurred, or a lamp needs to be replaced.



PJLink™ Compatibility

The LAN terminals support PJLink[™] class 1 connection. Control with the same specifications is also possible when used in a multi-projector system with projectors of another brand. of eight projectors can be controlled by connecting each other via a hub, and this can be increased to a maximum of 2,048 projectors by using "Multi Projector Monitoring & Control Software Ver. 2".





A Wide Selection of Lenses (optional)

Choose from a wide lineup of lenses for your system, including short-throw, long-throw zoom and fixed-throw lenses for rear projection use. The additional lenses make it easy to adapt your projector to the installation site. The lenses attach and detach with one-touch ease.

Multiple Terminals with HD-SDI Compatibility*8

The PT-DZ110X series has an array of terminals, including a DVI-D (HDCP compliant), to support a broad range of projection needs. Using the serial terminal (RS-232C), it is possible to connect and operate AMX and Crestron control systems with ease. In addition, the PT-DZ110XE and PT-DS100XE accommodate the HD/SD-SDI input signals that are widely used in broadcasting.

Direct Power Off

The cooling fan continues to operate even when the main power switch is turned off after projection is finished. This also allows the power to be turned off by directly switching off the room's main breaker for systems, such as ceiling mounted systems, where the main power switch cannot be reached.

Scheduling Function

Scheduled operation is possible using the built-in timer function, without having to use a PC and software. For example, when using the projector for digital signage in a store, it can be set to operate with two lamps in the daytime and one lamp at night.

NOTES

PJLink[®]

*7 Featured on the PT-DZ110XE and PT-DS100XE only. *8 Featured on the PT-DZ110XE and PT-DS100XE only.

Standby Mode: Eco*9

The PT-DZ110X series has attained a low stand-by power level of 0.3 W*10, which is a top-class level for the projector industry. It also helps to slash running costs, and reduces environmental impact.

Other Valuable Features

- Operation in temperatures up to 45°C (113°F)*11
- Picture in picture*12
- · Mechanical lens shutter
- 30m long range wireless remote control
- Anti-theft features with chain opening
- ID assignment for up to 64 units
- · Built-in test pattern
- · Selectable 9-language on-screen menu (English, German, French, Spanish, Italian, Russian, Japanese, Chinese, Korean)

Ecology-Conscious Design

Panasonic works from every angle to minimize environmental impact in the product design, production and delivery processes, and in the performance of the product during its life cycle. The PT-DZ110X series projector reflects the following ecological considerations.

- No halogenated flame retardants are used in the
- cabinet. Lead-free solder is used to mount components to the printed circuit boards.
- Lamp power switching further reduces power consumption.
- Stand-by power consumption of only 0.3 W*10 has been achieved.
- Auto Power Save activates standby mode when no signal is input.



All PT-DZ110X series projectors are carefully manufactured at the Panasonic factory in Japan, under strict quality control. This is another, very important advantage of a Panasonic projector.

5.

6.

7.

9.

10.

HDMI input

Video input


S-Video input

RGB 1 input

DVI-D input

RGB 2 input

11 LAN connector



Projection Distance

PT-DZ110XE (16:10 aspect ratio)

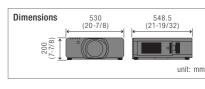
Throw distance	Throw di						Diagonal image size				
0 ET-D75LE30 ET-D75LE4 ET-D75LE8 ET-D75LE5	ET-D75LE20		ET-D75LE10		ET-D75LE6						
2.4-4.7:1 4.6-7.4:1 7.3-13.8:1 0.7:1	1.7-2.4:1		1.3-1.7:1		0.9-1.1:1						
	max.	min.	max.	min.	max.	min.					
	3.58	2.46	2.46	1.90	1.62	1.35	1.78				
	(11.8)	(8.1)	(8.1)	(6.3)	(5.3)	(4.5)	[70]				
	5.17	3.55	3.56	2.76	2.34	1.96	2.54				
	(17.0)	(11.7)	(11.7)	(9.1)	(7.7)	(6.5)	[100 [~]]				
	7.81	5.37	5.40	4.18	3.55	2.96	3.81				
	(25.7)	(17.7)	(17.8)	(13.8)	(11.7)	(9.8)	[150]				
	10.45	7.19	7.24	5.60	4.75	3.97	5.08				
	(34.3)	(23.6)	(23.8)	(18.4)	(15.6)	(13.1)	[200]				
	15.73	10.82	10.91	8.44	7.17	5.99	7.62				
	(51.7)	(35.6)	(35.8)	(27.7)	(23.6)	(19.7)	[300]				
	21.01	14.46	14.58	11.28	9.58	8.00	10.16				
	(69.0)	(47.5)	(47.9)	(37.1)	(31.5)	(26.3)	[400~]				
	26.29	18.09	18.25	14.12	11.99	10.01	12.70				
	(86.3)	(59.4)	(59.9)	(46.4)	(39.4)	(32.9)	[500]				
	31.58 103.6)	21.73 (71.3)	21.93 (72.0)	16.96 (55.7)	14.40 (47.3)	12.03 (39.5)	15.24				

PT-DS100XE (4:3 aspect ratio)

Diagonal intage size						THIOW	Instance						
	ET-D7	'5LE6	ET-D75	5LE10	ET-D7	5LE20	ET-D7	5LE30	ET-D7	'5LE4	ET-D7	75LE8	ET-D75LE5
	1.0-	1.0-1.2:1		1.4-1.8:1		1.8-2.6:1		2.6-5.1:1		5.0-8.0:1		7.9-15.0:1	
	min.	min. max.		min. max.		min. max.		min. max.		min. max.		min. max.	
1.78	1.39	1.66	1.95	2.52	2.52	3.66	3.64	7.10	7.10	11.37	11.09	21.14	1.02
[70~]	(4.6)	(5.5)	(6.4)	(8.3)	(8.3)	(12.1)	(12.0)	(23.3)	(23.3)	(37.4)	(36.4)	(69.4)	(3.4)
2.54	2.01	2.41	2.82	3.64	3.63	5.28	5.24	10.21	10.19	16.29	16.01	30.36	1.50
[100 [~]]	(6.7)	(7.9)	(9.3)	(12.0)	(12.0)	(17.4)	(17.3)	(33.6)	(33.5)	(53.5)	(52.6)	(99.6)	(5.0)
3.81	3.05	3.65	4.27	5.52	5.49	7.98	7.92	15.41	15.35	24.49	24.21	45.72	2.29
[150 [~]]	(10.0)	(12.0)	(14.0)	(18.2)	(18.0)	(26.2)	(26.0)	(50.6)	(50.4)	(80.4)	(79.5)	(150.0)	(7.5)
5.08	4.08	4.89	5.72	7.39	7.34	10.67	10.60	20.60	20.50	32.69	32.40	61.08	3.08
[200]]	(13.4)	(16.1)	(18.8)	(24.3)	(24.1)	(35.1)	(34.8)	(67.6)	(67.3)	(107.3)	(106.4)	(200.4)	(10.1)
7.62	6.15	7.37	8.62	11.14	11.06	16.07	15.96	30.99	30.81	49.08	48.80	91.79	4.66
[300]]	(20.2)	(24.2)	(28.3)	(36.6)	(36.3)	(52.8)	(52.4)	(101.7)	(101.1)	(161.1)	(160.2)	(301.2)	(15.3)
10.16	8.22	9.85	11.52	14.80	14.77	21.46	21.31	41.38	41.12	65.47	65.19	122.51	_
[400~]	(27.0)	(32.4)	(37.9)	(48.9)	(48.5)	(70.5)	(70.0)	(135.8)	(135.0)	(214.9)	(213.9)	(402.0)	(-)
12.70	10.29	12.33	14.42	18.65	18.48	26.86	26.67	51.77	51.43	81.87	81.59	153.23	(-)
[500]	(33.8)	(40.5)	(47.4)	(61.2)	(60.7)	(88.2)	(87.5)	(169.9)	(168.8)	(268.6)	(267.7)	(502.8)	
15.24	12.36	14.81	17.33	22.40	22.20	32.25	32.03	62.15	61.74	98.26	97.98	183.95	(-)
[600]]	(40.6)	(48.6)	(56.9)	(73.5)	(72.9)	(105.9)	(105.1)	(204.0)	(202.6)	(322.4)	(321.5)	(603.6)	

PT-DW90XE (16:9 aspect ratio)

Diagonal image size						Throw o	listance						
	ET-D75LE6		ET-D75LE10		ET-D75LE20		ET-D75LE30		ET-D75LE4		ET-D75LE8		ET-D75LE5
	1.0-1.2:1		1.4-1.9:1		1.8-2.7:1		2.7-5.2:1		5.2-8.2:1		8.2-15.4:1		0.8:1
	min.	max.	min.	max.	min.	max.	min.	max.	min.	max.	min.	max.	
1.78	1.56	1.87	2.18	2.82	2.82	4.10	4.07	7.94	7.94	12.71	12.43	23.65	1.15
[70]	(5.2)	(6.2)	(7.2)	(9.3)	(9.3)	(13.5)	(13.4)	(26.1)	(26.1)	(41.8)	(40.8)	(77.6)	(3.8)
2.54	2.25	2.70	3.16	4.08	4.06	5.91	5.87	11.42	11.40	18.21	17.92	33.94	1.68
[100 [~]]	(7.4)	(8.9)	(10.4)	(13.4)	(13.4)	(19.4)	(19.3)	(37.5)	(37.4)	(59.8)	(58.9)	(111.4)	(5.6)
3.81	3.41	4.08	4.78	6.18	6.14	8.92	8.86	17.23	17.15	27.36	27.08	51.10	2.56
[150]]	(11.2)	(13.4)	(15.7)	(20.3)	(20.2)	(29.3)	(29.1)	(56.6)	(56.3)	(89.8)	(88.9)	(167.7)	(8.5)
5.08	4.56	5.47	6.40	8.27	8.21	11.93	11.85	23.03	22.91	36.51	36.23	68.25	3.45
[200]	(15.0)	(18.0)	(21.0)	(27.2)	(27.0)	(39.2)	(38.9)	(75.6)	(75.2)	(119.8)	(118.9)	(224.0)	(11.4)
7.62	6.87	8.24	9.64	12.46	12.36	17.96	17.83	34.63	34.42	54.82	54.54	102.55	5.21
[300]]	(22.6)	(27.1)	(31.7)	(40.9)	(40.6)	(59.0)	(58.6)	(113.7)	(113.0)	(179.9)	(179.0)	(336.5)	(17.1)
10.16	9.18	11.01	12.88	16.65	16.50	23.98	23.81	46.23	45.93	73.13	72.85	136.85	
[400~]	(30.2)	(36.2)	(42.3)	(54.7)	(54.2)	(78.7)	(78.2)	(151.7)	(150.8)	(240.0)	(239.1)	(449.0)	
12.70	11.49	13.78	16.12	20.84	20.65	30.01	29.80	57.83	57.45	91.43	91.16	171.16	_
[500]	(37.8)	(45.2)	(52.9)	(68.4)	(67.8)	(98.5)	(97.8)	(189.8)	(188.5)	(300.0)	(299.1)	(561.6)	(-)
15.24	13.80	16.55	19.36	25.02	24.80	36.03	35.78	69.43	68.96	109.74	109.47	205.46	(-)
[600]	(45.3)	(54.3)	(63.6)	(82.1)	(81.4)	(118.3)	(117.4)	(227.8)	(226.3)	(360.1)	(359.2)	(674.1)	



NOTES

*9 When the standby mode is set to ECO, network functions such as power on over the LAN network will not operate, and the serial output terminal cannot be used. Also, only certain commands can be received for external control using the serial terminal. ***10** With the standby mode set to ECO. ***11** The operating temperature is 0°C to 40°C (32°F to 104°F) when the fan control is set to High Altitude mode (for over 1,400 m (4,593 ft) to 2,700 m (8,858 ft) above sea level). ***12** This function cannot be used with some input signals and selected inputs.

ET-PKD310H ET-D75LE6 High-ceiling mount bracket Zoom lens (0.9-1.1:1) ET-D75LE10 Zoom lens (1.3-1.7:1) ET-PKD310S Low-ceiling mount bracket ET-D75LE20 (1.7-2.4:1) ET-PAD310 Attachment for ceiling mount bracket ET-D75LE30 Zoom lens (2.4-4.7:1) ET-PFD310 Fram ET-D75LE4 Zoom lens (4.6-7.4:1) FT-SFD310 ET-D75LE8 Smoke cut filter (7.3–13.8:1) ET-LAD310 Replacem lamp unit (one bulb) ET-D75LE5 Fixed-focus lens (0.7:1) ET-LAD310W Replacemen lamp unit (a set of two bulbs) FT-D75MC1 ET-ACF310 Replaceme filter unit unit: mm (inch)

Optional Accessories

Specifications

Model		PT-DZ110XE	PT-DS100XE	PT-DW90XE						
Power supply		220-240 V AC, 5.0 A, 50/60 Hz	220-240 V AC, 4.8 A, 50/60 Hz							
Power consumption		920 W (980 VA at 240 V) (0.3 W with standby mode set to ECO. ^{*2} 8 W with standby mode set to NORMAL. Both with fan stopped.) 900 W (950 VA at 240 V) (0.3 W with standby mode set to ECO. ^{*2} 8 W with standby mode set to NORMAL.								
DLP™ chip	Panel size Display method Pixels	24.4 mm (0.96 in) diagonal (16:10 aspect ratio) DLP [™] chip × 3 (R,G,B), DLP [™] projection system 2,304,000 (1,920 × 1,200) × 3, total of 6,912,000 pixels	24.1 mm (0.95 in) diagonal (4:3 aspect ratio) DLP [™] chip × 3 (R, G, B), DLP [™] projection system 1,470,000 (1,400 × 1,050) × 3, total of 4,410,000 pixels	21.6 mm (0.85 in) diagonal (16:9 aspect ratio) DLP™ chip × 3 (R,G,B), DLP™ projection system 1,049,088 (1,366 × 768) × 3, total of 3,147,264 pixels						
Lens		Optional powered zoom/focus lenses								
Lamp		355 W UHM lamp \times 2 (dual lamp system)								
Screen size (diagonal)		1.78-15.24 m (70-600 in)*3 (16:10 aspect ratio)	1.78-15.24 m (70-600 in)*3 (16:9 aspect ratio)							
Brightness*1		10,600 lm (dual lamp, high mode)		9,600 lm (dual lamp, high mode)						
Centre-to-corner unifo	ormity*1	90 %		·						
Contrast*1		10,000:1 (full on/full off, in dynamic iris 3 mode)								
Resolution		1,920 × 1,200 pixels	$1,400 \times 1,050$ pixels (Input signals that exceed this resolution will be converted to $1,400 \times 1,050$ pixels.)	1,366 \times 768 pixels (Input signals that exceed this resolution will be converted to 1,366 \times 768 pixels.)						
Scanning frequency SDI		SD-SDI signal: 480i, 576i (SMPTE 259M complia Single-link HD-SDI signal: 720/50p, 720/60p, 10 1080/24p, 1080/24sF, 1080/30p (SMPTE 292M	35/60i, 1080/50i, 1080/60i, 1080/25p,	-						
	HDMI/DVI-D/RGB YPBPR (YCBCR) Video/S-Video	fн 15.63 kHz, fv 50 Hz [625i (576i)] fн 37.50 kHz fн 31.50 kHz, fv 60 Hz [525p (480p)] fн 33.75 kHz	, fv 60 Hz [750 (720)/60p] f+ 28.13 kHz, fv 50 Hz , fv 50 Hz [750 (720)/50p] f+ 28.13 kHz, fv 25 Hz , fv 60 Hz [1035/60i] f+ 27.00 kHz, fv 24 Hz , fv 60 Hz [1125 (1080)/60i] f+ 27.00 kHz, fv 48 Hz	[1080/24p] fH 56.25 kHz, fv 50 Hz [1080/50p						
Optical axis shift	Vertical Horizontal	$\pm 55\%$ from centre of screen (powered) ($\pm 44\%$ with the ET-D75LE6) $\pm 20\%$ from centre of screen (powered) ($\pm 15\%$ with the ET-D75LE6)	$\pm 50\%$ from centre of screen (powered) ($\pm 40\%$ with the ET-D75LE6) $\pm 30\%$ from centre of screen (powered) ($\pm 20\%$ with the ET-D75LE6)	±70% from centre of screen (powered) (±60% with the ET-D75LE6) ±30% from centre of screen (powered) (±20% with the ET-D75LE6)						
Keystone correction ra	ange	Vertical: $\pm 40^{\circ}$ ($\pm 22^{\circ}$ with the ET-D75LE5, $\pm 28^{\circ}$	with the ET-D75LE6)* ⁵ , horizontal: $\pm 15^{\circ}$ ($\pm 10^{\circ}$ wit	h the ET-D75LE6)*4						
Installation		Ceiling/floor, front/rear								
Terminals SDI IN		BNC × 1 SD-SDI signal (YC8CR 4:2:2 10-bit): SMPTE 259M compliant: 480i, 576i Single-link HD-SDI signal (YP8PR 4:2:2 10-bit): SMPTE 292M compliant: 720/50p, 720/60p, 1035/60i, 1080/50i, 1080/25p, 1080/24p, 1080/24sF, 1080/30p								
	HDMI IN DVI-D IN RGB 1 IN RGB 2 IN VIDEO IN S-VIDEO IN SERIAL IN SERIAL OUT REMOTE 1 IN REMOTE 1 OUT REMOTE 2 IN LAN	 HDMI 19-pin × 1 (Deep Colour, compatible with HDCP, 480p, 576p, 720/50p, 720/50p, 1080/60i, 1080/24p, 1080/24p, 1080/24p, 1080/25p, 1080/30p, 1080/60p, 1080/50p (non-interlaced signals only), VGA (640 × 480) – WUXGA*⁵ (1,920 × 1,200), dot clock: 25–162 MHz DVI-D 24-pin × 1 (DVI 1.0 compatible with HDCP, compatible with single link only, 480p, 576p, 720/60p, 720/50p, 1080/60i, 1080/50i, 1080/24p, 1080/24sF, 1080/25p, 1080/30p, 1080/60p, 1080/50p, VGA (640 × 480) – WUXGA*⁵ (1,920 × 1,200), dot clock: 25–162 MHz BNC × 5 (RGB/YPBPR/YC8CR × 1) D-Sub HD 15-pin (female) × 1 (RGB/YPBPR/YC8CR × 1) BNC × 1 (composite video) Mini DIN 4-pin × 1 (SVideo) D-sub 9-pin (male) × 1 (for external control, RS-232C compliant) M3 jack × 1 (for link control) M3 jack × 1 (for ink control, 108as-T/100Base-TX, compliant with PJLinkTM) 								
Cabinet materials		Moulded plastic								
Dimensions (W \times H \times	D)	$530\times200\times548.5$ mm (20-7/8 \times 7-7/8 \times 21-1	9/32 in) (with legs at shortest position, optional le	ns not included)						
Weight		Approximately 24 kg (52.9 lb) (optional lens not in	ncluded)							
Operating environmen	t	Operating temperature: 0°C-45°C (32°F-113°F)	* ⁶ , operating humidity: 10%-80% (no condensation)	n)						
Supplied accessories		Power cord with security lock wireless/wired rem	note control unit, batteries for remote control (R6/L	R6 type \times 2), safety wire rope						

*1 Measurement, measuring conditions, and method of notation all comply with ISO 21118 international standards. *2 With the standby mode set to ECO. When the standby mode is set to ECO, network functions such as power on over the LAN network will not operate, and the serial output terminal cannot be used. Also, only certain commands can be received for external control using the serial terminal. *3 1.78–7.62 m (70–300 inches) with the ET-075LE5. *4 When using only the KEYSTONE correction. When using both the KEYSTONE and ARC corrections of the Geometric Adjustment function: vertical ±5°, horizontal ±5° (vertical ±10° and horizontal ±15° with the ET-075LE4.075LE8). *6 The operating temperature range is 0°C (32°F) to 40°C (104°F) when used in High-Altitude mode (1,400 m (4,593 ft) to 2,700 m (8,858 ft)).

4.

NOTES ON USE

- No not install the projector in locations that are subject to excessive water, humidity, steam, or oily smoke. Doing so may result in fire, malfunction, or electric shock.
 The projector uses a high-voltage mercury lamp that contains high internal pressure. This lamp may break, emitting a large sound, or fail to illuminate, due to impact or extended use.
 The projector uses a high-wattage lamp that becomes very hot during operation. Please observe the following precautions.
 Never place objects on top of the projector while it is operation.
 Make sure there is an unobstructed space of 500 mm (19-11/16 in) or more around the projector's exhaust openings.
 Do not stack projector units, directly on top of one another for the purpose of multiple (stacked) projection. When stacking projector units, are to provide the amount of space indicated between them. These space requirements also apply to installation where only one projector unit is operating at one time and the other unit is used as a backup.
 - If the projector is placed in a box or enclosure, temperature of the air surrounding the projector must be between 0°C
 If the projector is placed in a box or enclosure, temperature of the air surrounding the projector must be between 0°C

(32°F) and 35°C (95°F). Also make sure the projector's intake and exhaust openings are not blocked. Take particular

- (32°F) and 35°C (95°F). Also make sure the projector's intake and exhaust openings are not blocked. Take particular care to ensure that hot air from the exhaust openings is not sucked into the intake. If the projector is to be operated continuously 24 hours a day, use the multi-lamp optical system's alternating lamp operation (lamp changer) function. The projector can be operated continuously 24 hours a day is the multi-lamp optical system's alternating lamp operation (lamp changer) function. The projector is to be operated continuously 24 hours a day in four-lamp optical system's alternating lamp operation (lamp changer) function. The projector is to be operated continuously 24 hours. The lamp replacement cycle duration becomes shorter if the projector is operated repeatedly for short periods.
 The length of lime that it takes for the lamp to break or fail to illuminate varies greatly depending on individual lamp characteristics and usage conditions.
 The brightness of the lamp will gradually decrease with use.
 Because the ET-D75LES is a fixed short-throw lens, the lens shift function cannot be used with it.
 Due to natural characteristics of lamps, screen brightness may vary (flicker). This is not an indication of faulty lamp performance. 5.
- 6. 7.

Panasonic

For more information about Panasonic projectors >>> http://panasonic.net/avc/projector



es of Systems Business Group have received ISO14001:2004 vironmental Management System certification. (Except for 3rd

Weights and dimensions shown are approximate. Specifications are subject to change without notice. This product may be subject to export weights and utilities in our and approximate, opecifications are subject to change without once. This product thay be subject to explore the regulations. All other trademarks are the property of their respective trademark weights. Projection Images simulated, DLP, DLP loog and DLP Medallion logo are trademarks or registered trademarks of Texas Instruments. The PJLink trademark is an application trademark in Japan, the United States, and other countries and regions or registered trademarks. © 2010 Panasonic Corporation All rights reserved.

All information included here is valid as of September 2010. PT-DZ110XE1 Printed in Japan.