



# PU-515PL-KIT

HDBaseT<sup>™</sup> LITE Extender Kit with PoE & 2-way IR (up to 60m)





## DISCLAIMERS

The information in this manual has been carefully checked and is believed to be accurate. CYP (UK) Ltd assumes no responsibility for any infringements of patents or other rights of third parties which may result from its use.

CYP (UK) Ltd assumes no responsibility for any inaccuracies that may be contained in this document. CYP (UK) Ltd also makes no commitment to update or to keep current the information contained in this document.

CYP (UK) Ltd reserves the right to make improvements to this document and/or product at any time and without notice.

# **COPYRIGHT NOTICE**

No part of this document may be reproduced, transmitted, transcribed, stored in a retrieval system, or any of its part translated into any language or computer file, in any form or by any means—electronic, mechanical, magnetic, optical, chemical, manual, or otherwise—without express written permission and consent from CYP (UK) Ltd.

© Copyright 2011 by CYP (UK) Ltd.

All Rights Reserved.

Version 1.1 August 2011

## TRADEMARK ACKNOWLEDGMENTS

All products or service names mentioned in this document may be trademarks of the companies with which they are associated





### SAFETY PRECAUTIONS

Please read all instructions before attempting to unpack, install or operate this equipment and before connecting the power supply.

Please keep the following in mind as you unpack and install this equipment:

- Always follow basic safety precautions to reduce the risk of fire, electrical shock and injury to persons.
- To prevent fire or shock hazard, do not expose the unit to rain, moisture or install this product near water.
- Never spill liquid of any kind on or into this product.
- Never push an object of any kind into this product through any openings or empty slots in the unit, as you may damage parts inside the unit.
- Do not attach the power supply cabling to building surfaces.
- Use only the supplied power supply unit (PSU). Do not use the PSU if it is damaged.
- Do not allow anything to rest on the power cabling or allow any weight to be placed upon it or any person walk on it.
- To protect the unit from overheating, do not block any vents or openings in the unit housing that provide ventilation and allow for sufficient space for air to circulate around the unit.

#### **REVISION HISTORY**

VERSION NO.	DATE	SUMMARY OF CHANGE
v1.01	25/10/2013	First release





## CONTENTS

1. Introduction	6
2. Applications	6
3. Package Contents	6
4. System Requirements	6
5. Features	7
6. Operation Controls and Functions	8
6.1 Transmitter Front and Rear Panels	8
6.2 Receiver Front and Rear Panels	9
6.3 D-Sub 9-Pin Definitions	10
6.4 IR Cable Pin Assignment	10
7. Connection Diagram	11
8. Specifications	13
9. Acronyms	14



⋎⊃Ⅲ

#### **1. INTRODUCTION**

The PU-515PL-KIT allows uncompressed HDMI signals to be transmitted over a Single CAT5e/6/7 cable. This solution has the added features of RS-232 and 2-way IR control, and Power over Ethernet (PoE) functionality over the same CAT5e/6/7 cable. These combined HDMI and control signals can be transmitted up to lengths of 60 metres.

#### 2. APPLICATIONS

- III Domestic HDMI installations
- III University lecturing systems
- Retail showroom systems
- Conference presentation and control

#### **3. PACKAGE CONTENTS**

- III 1×HDMI over Single CAT5e/6/7 Transmitter with PoE
- III 1×HDMI over Single CAT5e/6/7 Receiver with PoE
- /// 1×IR Blaster
- /// 1×IR Extender
- III 1×3.5 mm Mini-jack to RS-232 Female Cable
- III 1×3.5 mm Mini-jack to RS-232 Male Cable
- /// 24 V/1.25 A DC Power Adaptor
- **III** Operation Manual

#### **4. SYSTEM REQUIREMENTS**

HDMI source equipment such as a DVD or Blu-ray player and HDMI equipped display (TV or monitor). HDMI and CAT5e/5/7 connection cables.





#### **5. FEATURES**

III HDMI 1.4 with 3D, 4K×2K support, HDCP and DVI compliant

M Supports HDMI 1.4 (including HDCP) over a single CAT5e/6/7 up to 60m

- III Complies with HDBaseT<sup>™</sup>- Lite specifications
- Full HD resolution support (1080p@60Hz/36-bit), 3D over 60m, 4Kx2K over 40m and PC resolution support (VGA to WUXGA) over CAT5e/6 cable

III HDMI input up to 15m with 8-bit deep colour, or 10m with 12-bit deep colour

III Supports HDMI output up to 15m with 8/12-bit deep colour

III Supports two-way IR, RS-232 Control, and Power Over Ethernet (PoE)

Installation friendly

Note

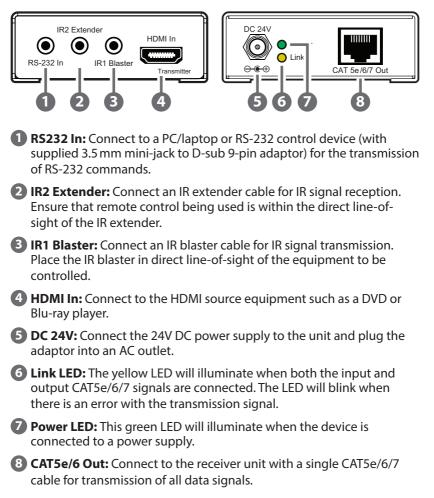
- 1. This system was tested with CAT-6E/23AWG cables, results may vary with cables of a different specification.
- 2. The PoE function is designed for powering compatible receiver units only—do not use with non-PoE receivers or receivers of another brand.



Y ]///

#### 6. OPERATION CONTROLS AND FUNCTIONS

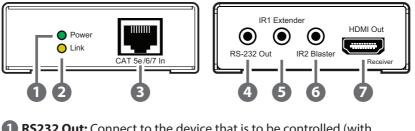
#### **6.1 Transmitter Front and Rear Panels**







#### **6.2 Receiver Front and Rear Panels**



**RS232 Out:** Connect to the device that is to be controlled (with the supplied 3.5mm mini-jack to D-sub 9-pin adaptor) by RS-232 commands

IR1 Extender: Connect an IR extender cable for IR signal reception. Ensure that the remote being used is within the direct line-of-sight of the IR extender.

3 **IR2 Blaster:** Connect an IR blaster cable for IR signal transmission. Place the IR blaster in direct line of sight of the equipment to be controlled.

HDMI Out: Connect to a HDMI equipped TV/monitor for display of the HDMI input source signal.

5 Link LED: This yellow LED will illuminate when both the input and output CAT5e/6/7 signals are connected. The LED will blink when there is an error with the transmission signal.

6 **Power LED:** This green LED will illuminate when the device is connected to a power supply.

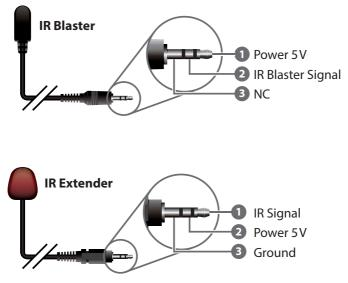
**CAT5e/6 In:** Connect to the transmitter unit with a Single CAT5e/6/7 cable for transmission of all data signals.



6.3 D-Sub 9-Pin Definitions

PIN	DEFINE TX/RX
1	N/C
2	TxD/RxD
3	RxD/TxD
4	N/C
5	GND
6	N/C
7	N/C
8	N/C
9	N/C

6.4 IR Cable Pin Assignment

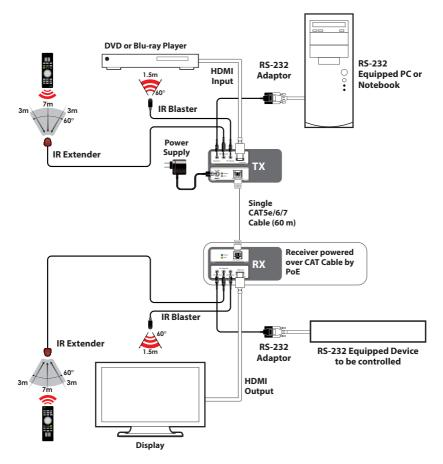






#### 7. CONNECTION DIAGRAM

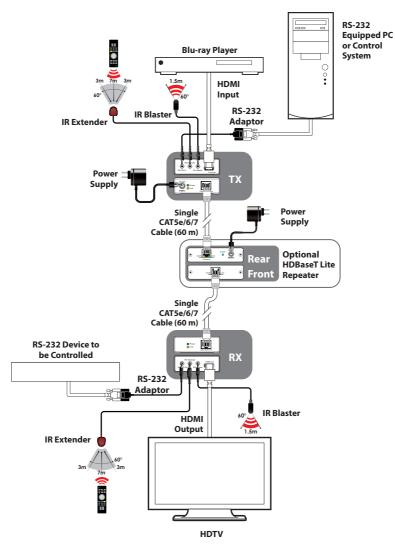
#### **Example 1: Direct Connection**













#### 8. SPECIFICATIONS

Video Bandwidth	300 MHz/10.2 Gbps	
Transmitter		
Input Ports	1×HDMI, 1×IR Extender, 1×RS-232	
Output Ports	1×CAT5e/6/7, 1×IR Blaster	
Receiver		
Input Ports	1×CAT5e/6/7, 1×IR Extender	
Output Ports	1×HDMI, 1×IR Blaster, 1×RS-232	
CAT5e/6/7 Cable	Up to 60 meters	
Distance		
HDMI Input Cable	15 meters/8-bit, 10 meters/12-bit	
Distance		
HDMI Output Cable	15 meters/8-bit, 10 meters/12-bit	
Distance		
ESD Protection	Human Body Model:	
ESD Protection	±8kV (air-gap discharge)	
ESD Protection	-	
ESD Protection Power Supply	±8kV (air-gap discharge)	
	±8kV (air-gap discharge) ±4kV (contact discharge)	
	±8kV (air-gap discharge) ±4kV (contact discharge) 24 V/1.25 A DC (US/EU standards, CE/	
Power Supply	±8kV (air-gap discharge) ±4kV (contact discharge) 24 V/1.25 A DC (US/EU standards, CE/ FCC/UL certified)	
Power Supply Dimensions	±8kV (air-gap discharge) ±4kV (contact discharge) 24 V/1.25 A DC (US/EU standards, CE/ FCC/UL certified) 71 mm (W)×79 mm(D)×23 mm (H)/Each	
Power Supply Dimensions Weight	±8kV (air-gap discharge) ±4kV (contact discharge) 24 V/1.25 A DC (US/EU standards, CE/ FCC/UL certified) 71 mm (W)×79 mm(D)×23 mm (H)/Each 120 g/TX, 126 g/RX	
Power Supply Dimensions Weight Chassis Material	±8kV (air-gap discharge) ±4kV (contact discharge) 24 V/1.25 A DC (US/EU standards, CE/ FCC/UL certified) 71 mm (W)×79 mm(D)×23 mm (H)/Each 120 g/TX, 126 g/RX Metal	
Power Supply Dimensions Weight Chassis Material Colour	±8kV (air-gap discharge) ±4kV (contact discharge) 24 V/1.25 A DC (US/EU standards, CE/ FCC/UL certified) 71 mm (W)×79 mm(D)×23 mm (H)/Each 120 g/TX, 126 g/RX Metal Black	
Power Supply Dimensions Weight Chassis Material Colour Operating Temperature	±8kV (air-gap discharge) ±4kV (contact discharge) 24 V/1.25 A DC (US/EU standards, CE/ FCC/UL certified) 71 mm (W)×79 mm(D)×23 mm (H)/Each 120 g/TX, 126 g/RX Metal Black 0 °C ~ 40 °C / 32 °F ~ 104 °F	
Power Supply Dimensions Weight Chassis Material Colour Operating Temperature Storage Temperature	±8 kV (air-gap discharge) ±4 kV (contact discharge) 24 V/1.25 A DC (US/EU standards, CE/ FCC/UL certified) 71 mm (W)×79 mm(D)×23 mm (H)/Each 120 g/TX, 126 g/RX Metal Black 0 °C ~ 40 °C / 32 °F ~ 104 °F -20 °C ~ 60 °C / -4 °F ~ 140 °F	

#### CAT5e/6/7 Cable Specification:

LENGTH	BAND- WIDTH	DATA RATE	SUPPORTED VIDEO
UP TO	UP TO	UP TO	HD VIDEO
60 M	225 MHZ	5.3 GBPS	UP TO 1080P@60HZ/36-BIT, 3D (DATA RATE LOWER THAN 5.3 GBPS OR BANDWIDTH BELOW 225MHZ).
UP TO	GREATER	GREATER	ULTRA HD VIDEO
35 M	THAN	THAN	UP TO 4K×2K@30HZ.
	225 MHZ	5.3 GBPS	

# 9. ACRONYMS

ACRONYM	COMPLETE TERM
CAT5e	Category 5 Cable
CAT6	Category 6 Cable
CAT7	Category 7 Cable
CEC	Consumer Electronics Control
DVI	Digital Visual Interface
HDCP	High-bandwidth Digital Content Protection
HDMI	High-Definition multimedia Interface
IR	Infrared
РоЕ	Power over Ethernet





CYP (UK) Ltd., Unit 7, Shepperton Business Park, Govett Avenue, Shepperton, Middlesex, TW17 8BA

Tel: +44 (0) 20 3137 9180 | Fax: +44 (0) 20 3137 6279

Email: sales@cypeurope.com

www.cypeurope.com

v1.01